## **Shuttle System Quick Guide**

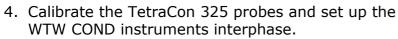
## Follow these steps to quickly start using the system

1. Install the ShuttleSoft software and the uEye-camera driver from the Loligo memory stick.

See Section 3



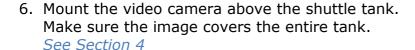
3. Install the WTW conductivity instrument drivers. See Section 3.3

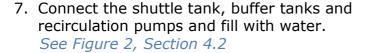


See Section 4.3

5. Start the ShuttleSoft software.

See Section 5.1





- 8. Place the RE pumps in the saline/fresh water reservoirs and connect them the buffer tanks. See Figure 3, Section 4.3
- 9. Set up an experiment in ShuttleSoft. See Section 5.2













